

## TOUCHLESS REDEFINED

FITTINGS AND FLUSHING SYSTEMS

WHY ELECTRONICS?	04
THE BENEFITS OF GROHE ELECTRONICS	06
GROHE REMOTE CONTROL	08
GROHE REMOTE APP	10
GROHE ESSENCE E	12
GROHE EUROCUBE E	14
GROHE EUROPLUS E	16
GROHE EUROSMART CE / EUROECO CE	18
GROHE INFRARED WC AND URINAL	22
PRODUCTS WITH BLUETOOTH®	24
GROHE ACCESSORIES	28
THE BENEFITS OF INFRARED TECHNOLOGY	30
FUNCTIONS AND SETTINGS BY HAND	32
FUNCTIONS AND SETTINGS BY REMOTE CONTROL	34
FUNCTIONS AND SETTINGS BY REMOTE APP	36
GROHE SMART	38

## WHY **ELECTRONICS?**

## THE HANDS-DOWN WINNER FOR GREAT HYGIENE

GROHE infrared technology is traditionally used mainly for basins and urinals. It's here, and with WCs, that the hygienic benefits of touchless activation become particularly evident to eliminate a potential source of cross-contamination and spread of germs.

## **TOUCHLESS COMFORT**

GROHE has been making infrared products for many years, ensuring that all fittings start and stop the flow of water reliably and precisely. The results are comfortable, touchless operated sustainable products, for young and old.

## **BUILT-IN COST EFFECTIVENESS**

GROHE infrared fittings offer exceptional value. With relatively low acquisition costs our range of the fittings it offers a host of features to keep your water, energy and maintenance costs to a minimum. Ideal for public or residential use.

The optimum in this field are our infrared products with Powerbox, a build in energy plant.



# THE BENEFITS OF GROHE ELECTRONICS ARE CLEAR

## **TOUCHLESS PRODUCT FOR VARIOUS DRAW-OFF POINTS**

GROHE's touchless mixers and taps but can also deliver solutions for the shower, wc and urinals.

The main functions can be set without any additional devices needed. They include:

- Automatic flushing to prevent stagnation
- Thermal disinfection
- Cleaning stop

With the remote control or the app the settings of all functions can be altered even more precisely to specific needs or surroundings.

## **RELIABLE AND PROVEN TOUCHLESS TECHNOLOGY**

GROHE infrared is a proven and reliable technology; it has been successfully used and updated in the last 40 years, resulting in a highly dependable product.

For commercial settings the GROHE Power Box can help save energy too. A turbine converts kinetic energy into stored electrical energy every time the tap is used, with just 60 seconds of water flow providing enough electricity to power the fitting for 24 hours.

## **DESIGN**

GROHE's touchless products come in a range of designs, all typified by their sleek modern lines and sleek, easy-to-clean detailing. Whatever your project we have the perfect touchless design to fit perfectly with your style.

## **EASY INSTALLATION**

Not only is the mechanical installation easy but also the electronic installation is made installer-friendly, with standard factory settings programmed to fit most needs right away. The electronics can be fed by a transformer but can also be fed by a battery with an exceptional seven year lifespan (with 150 actuations a day).

The bi-directional sensor can be programmed by hand, and also readout and programmed via remote control or via an app.







## THE REMOTE CONTROL

All functions and settings (see page 34) can be changed with the new GROHE remote control. The menus feature a logical structure for simple operation. It is intuitive and straightforward to operate and gives plumbers, caretakers or facility managers access to the products.

The integrated screen clearly displays all the setting options and settings – even thermal disinfection can easily be activated just by pressing a button, plus it shows various usages in an instant.



## THE REMOTE APP

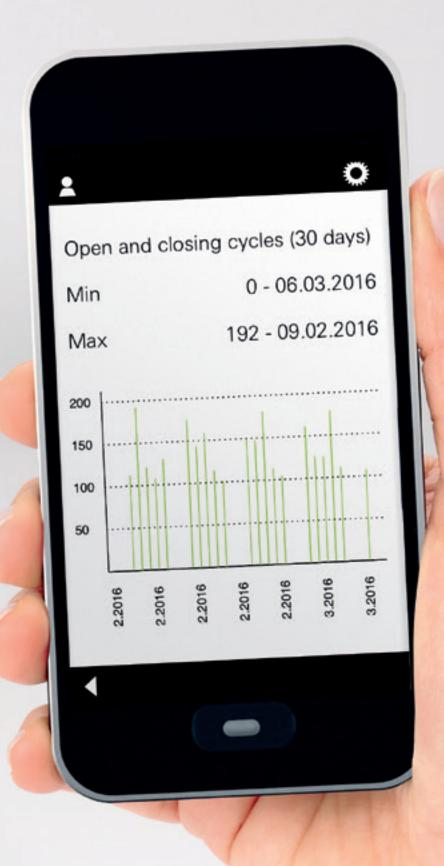
Selected GROHE products use Bluetooth® to communicate via smartphones and tablets with a free downloadable app (via Apple or Android Store). The advantage of the app is that you can read multiple products from a distance of around 15 metres. The products can be given individual names and can be made password-protected to prevent interference from outside.

The app can make an analysis of average consumption over the past 30 days, displays the number of automatic flushes and the time of the last automatic flush (see page 36). The app can also track the activations of thermal disinfection including the last thermal disinfection - all in real time.









## new



36 445 000 Infrared basin faucet (6 V) with mixing device Height mousseur 211 mm 36 444 000 Infrared basin faucet (230 V)



**36 446 000** Infrared basin faucet (6 V) without mixing device Height mousseur 190 mm



**36 447 000** Infrared basin faucet (230 V) without mixing device projection 182 mm



36 264 001 Concealed box for cold or premixed water for 36 442 000 / 36 447 000



**38 748 002**Rapid SI concealed for cold or premixed water for 36 442 000 / 36 447 000



65 807 000 Round Metal Pop-up Waste for wash basin with overflow hole



**28 912 000**Round
Waste







GROHE StarLight









,

Touchles



## GROHE EUROCUBE E

Based on the sleek, sharp lines of a cube, Eurocube E is perfect for minimal spaces where making a design statement is important. With the addition of our proven infrared technology to this highly popular single-lever mixer, this Cubist masterpiece is now also ideal for office, hotel or other commercial use too.





36 441 000 Infrared basin faucet (6 V) with mixing device Height mousseur 200 mm 36 440 000

Infrared basin faucet (230 V)



36 442 000 Infrared basin faucet (230 V) without mixing device projection 172 mm



36 264 001 Concealed box for cold or premixed water for 36 442 000 / 36 447 000



38 748 002 Rapid SI concealed for cold or premixed water for 36 442 000 / 36 447 000



40 565 000 Square Metal Pop-up Waste for wash basin with overflow hole



40 564 000 Square Waste

### Adjust settings via:







GROHE remote control



GROHE StarLight



LongLife Battery













36 207 001 Infrared basin faucet (6 V) with mixing device
Height mousseur 91 mm 36 236 001 with mixing device and waste set 36 208 001 without mixing device

36 015 001 Infrared basin faucet (230 V) with mixing device 34 197 001 with mixing device for low pressure 36 016 001 without mixing device

36 387 000 Infrared basin faucet with power box and mixing device



36 240 001 Infrared basin thermostat (6 V), wall-mounted, projection: 232 mm 36 239 001 projection 264 mm



36 209 000 Hidden mixing device for Europlus E

















LongLife Battery

# GROHE EUROPLUS E

The Europlus E from GROHE is based on a timeless design that has made it a classic in public sanitary facilities all over the world. Owners and operators of airports, sports facilities, hospitals, clinics and restaurants value this efficient and diverse application of reliable technology that has proven itself over many years.



# GROHE EUROSMART CE / EUROECO CE

The Cosmopolitan E series offers a wide range with various heights and length of spouts, with or without mixing, to supply a perfect solution for operators of public or commercially used washrooms.

The spout of the Eurosmart CE mixers is designed at a 7 degree angle; this creates extra space below the flow control for washing hands and increases user comfort. The design is visually defined by the distinctive lozenge shape which can even be seen in the IR sensor and is typical of the Cosmopolitan range of faucets from GROHE. Its simple elegance is enhanced by the seamless body, which makes it easy to clean.





36 421 000 L-Size Infrared basin faucet (230 V) with mixing device Height mousseur 150 mm 36 422 000

Infrared basin faucet (6V)



**36 327 001** Infrared basin faucet (6 V) Intrared basin faucet (6 V) with mixing device Height mousseur 106 mm 36 331 001 with mixing device and waste set 36 330 001 with hidden mixing device 36 439 000 36 439 000 without mixing device



36 325 001 Infrared basin faucet (230 V) with mixing device 36 324 001 with mixing device for low pressure



36 386 001 Infrared basin faucet with power box and mixing device



36 274 000 Infrared basin faucet (6 V) wall-mounted without mixing device projection: 170 mm



36 333 000 Infrared basin thermostat (6 V) wall-mounted, projection: 255 mm **36 332 000** projection: 287 mm



36 271 000 Infrared basin faucet (6 V) without mixing device Height mousseur 86 mm



36 269 000 Infrared basin faucet (230 V) without mixing device



36 384 000 Infrared basin faucet with power box without mixing device

## Adjust settings via:





GROHE remote control



GROHE StarLight





GROHE TurboStat







LongLife Battery



36 335 SD0 Infrared basin faucet (230 V) wall-mounted, projection: 172 mm 36 334 SD0 Brass SuperSteel spout stainless steel escutcheon for concealed box 36 336 000 or 36 337 000, projection: 232 mm





### 36 315 000 Infrared basin faucet (230 V) wall-mounted, with mixing device projection: 172 mm 36 376 000

Chrome spout and escutcheon for concealed box 36 339 000 projection: 232 mm

## 36 273 000 Infrared basin faucet (230 V)

wall-mounted, without mixing device Chrome spout and escutcheon for concealed box 36 336 000 or 36 337 000 projection: 172 mm







### 36 336 000 Concealed box with integrated pre-adjustable thermostatic mixer

36 337 000 Concealed box for cold or premixed water

### 36 339 000

Concealed box for connecting to mixing device





GROHE remote control









# GROHE EUROSMART CE / EUROECO CE

The Cosmopolitan E series offers one-hole solutions and a range of concealed products with mixing, pre-mixing or for cold water. This fresh, clean design fits perfectly into every surrounding, with the added benefits of concealed pipework making it easier to keep clean and offering a more luxurious appearance.

## GROHE INFRARED WC AND URINAL

Infrared urinal or wc flush control plates are the perfect complement to our taps. They all have one thing in common: the same sensor technology platform which includes all features and benefits to create a total hygienic and comfortable room concept.

The infrared technology guarantees the WC / urinal is always clean for the next user and it is also possible to programme an automatic pre-flush or cleaning flush to avoid stagnation after a set period of inactivity.



## WC **TECTRON CONCEALED**



37 419 000

Tectron Skate infrared WC plate for flushing cistern (230 V) with additional manual actuation

37 419 SD0

stainless steel



### 38 698 SD1

Tectron Skate infrared WC plate for flushing cistern (230 V) stainless steel

38 393 SD1

for flush valve (230 V)



### 38 699 001

Tectron Surf infrared WC plate for flushing cistern (230 V)

## **URINAL TECTRON CONCEALED**



37 324 001 37 324 001 Tectron Skate infrared control (6 V) 37 324 SD1 stainless steel 37 321 001

Tectron Skate infrared control (230 V) 37 321 SD1

stainless steel 37 321 SH1



37 337 001

Tectron Surf infrared control (6 V) 37 336 001

Tectron Surf infrared control (230 V)



38 787 000

Concealed box for urinal (6 V)

37 338 000

UP-Einbaukasten für Urinal 6 V oder 230 V

#### **EXPOSED INSTALLATION RETROFIT SET**



37 421 000

Tectron Rondo infrared control (6 V)



37 751 001

Tectron conversion set for infrared control (6 V)



### 37 427 000

Tectron Rondo infrared control conversion unit for 37 021 000 and variants (6 V)

**37 428 000** for 37 339 000 and variants (6 V)





GROHE remote control



GROHE StarLight



LongLife Battery







## **GROHE FAUCETS** WITH BLUETOOTH® COMMUNICATION\*



36 411 000 Europlus E infrared basin faucet (230 V) with mixing device for app



36 413 000 Eurosmart Cosmopolitan E infrared basin faucet (230 V) with mixing device for app



36 409 000 Euroeco Cosmopolitan E infrared basin faucet (230 V) without mixing device for app



36 414 000 Eurosmart Cosmopolitan E infrared basin thermostat (230 V) wall-mounted, for app





36 410 000 Euroeco Cosmopolitan E infrared basin faucet (230 V) without mixing device for app projection: 172 mm for concealed box 36 336 000 and 36 337 000



36 412 000 Eurosmart Cosmopolitan E infrared basin faucet (230 V) wall-mounted, with mixing device for app, projection: 172 mm for concealed box 36 339 000



36 336 000 Concealed box with integrated pre-adjustable thermostatic mixer



36 337 000 Concealed box for cold or premixed water



36 339 000 Concealed box for connecting to mixing device



GROHE sensor GROHE remote control



GROHE Bluetooth



GROHE StarLight













**36 415 000**Eurosmart Cosmopolitan E infrared shower control wall-mounted, (230 V) without mixing device for app for concealed box 36 416 000



**36 416 000**Concealed box with thermostatic



**37 504 000**Tectron Skate
infrared WC plate
for flushing cistern (230 V)
with additional manual actuation
for app



**37 505 SD0**Tectron Skate
infrared WC plate
for flushing cistern (230 V)
for app
stainless steel



**37 503 000** Tectron Skate infrared urinal plate (230 V) for app



**37 338 000**Concealed box for urinal 6 V or 230 V



**39 369 000**Temperature sensor (230 V) for app to be combined with Rapid SL 39 376 000

<sup>\*</sup> The Bluetooth® word mark and logos are registered trademarks of the Bluetooth® SIG, Inc. and are used by GROHE AG under licence. Other trademarks and brand names are the property of their owners.







**36 276 000** Rotation lock for Eurosmart Cosmopolitan E


**36 133 000** Theft-proof mousseur with key 7,5 - 9,0 I/min at 3 bar



**34 487 000** Grohtherm Micro under-basin thermostat



**47 533 000**Connection set Grohtherm Micro for fittings with mixing **45 704 000**for fittings without mixing



**38 896 000** Extension set, 50 mm for 37 338 000 and 38 787 000



**42 388 000**Switch-mode power supply for exposed socket



**36 338 000**Switch-mode power supply for concealed socket



**36 340 000** Extension cable, 3 m **36 341 000** 10 m



**36 407 001**Remote control for all GROHE infrared fittings incl. demo mode

## GROHE INFRARED TECHNOLOGY YOUR BENEFITS

## BENEFITS FOR OPERATORS OF SANITARY FACILITIES IN PUBLIC AND COMMERCIAL SPACES

Reliable and durable technology with a variety of options to meet users' needs

Full transparency whenever taps and flush systems are activated, meaning more opportunities to track and control use patterns

Easier maintenance

Enhanced safety and hygiene thanks to simplified settings for automatic flushing, thermal disinfections and cleaning stop function

More efficient and cost-effective

More sustainable thanks to lower water and electricity consumption

## **BENEFITS FOR PLUMBERS**

Better access to settings and controls of taps and flush systems

Intuitive activation and control of running times, flow rates, detection zones and other features

Easier setting of functions such as automatic flush, cleaning mode and thermal disinfection

Faster and/or simultaneous setting of entire rows of sanitary products

Enhanced service quality and easier maintenance planning

## **FIVE-YEAR WARRANTY**

Since GROHE products are designed to have an exceptionally long service life and are subjected to intensive, extended-use testing, we are able to offer comprehensive warranties.





# FUNCTIONS AND SETTINGS BY HAND

## **SETTING OPTIONS BY HAND VIA SENSORS**

7 preset standard programmes for the key functions

Automatic flushing frequency

(off, 24 or 72 hours, to prevent water stagnation)

Automatic flushing duration (60, 300 or 600 sec.)

Thermal disinfection (3, 5 or 11 min. or continuous operation);


Sensor monitored: Automatic stop when a hand approaches (reflection)

Cleaning stop function (off or 180 sec., easy for cleaning staff to operate)

Setting flush volume for the WC and urinal (WC 4-9 I, urinal 1-7 I)

Battery charge indicator: Blinking LED = low battery charge; displays 4 charge levels: >60%, >40%, >20%, <20%





## THE REMOTE CONTROL FUNCTIONS AND SETTINGS

## **SETTINGS VIA REMOTE CONTROL (CONFIGURATION)**

Setting the detection zone in 1 – 19 steps (7 – 20 cm)

Automatic flush

Time: According to time or use in 4-hour increments

(4 - 80 hours)

Flush duration: Flexible, in 30-second increments (30 – 600 sec.)

Thermal disinfection in one-minute increments (4 – 23 min.)

Activating thermal disinfection with one press of a button

Cleaning stop function with three different time settings (180, 320, 560 sec.)

Total running time of waterflow per activation (6 – 420 sec.)

Run-on time after leaving detection zone is individually adjustable in one-second increments (0 - 19 sec.)

## **SERVICE VIA REMOTE CONTROL**

Read out, save and load of product profile (depending on product category)

Battery charge indicator

Restore factory or user settings

Read out infrared product's software version, serial number and manufacturing date

Number of power interruptions

Switch product off / on

## **CONSUMPTION DATA VIA REMOTE CONTROL (MONITORING)**

Monitoring consumption and flow data

Number of thermal disinfections

Total running time

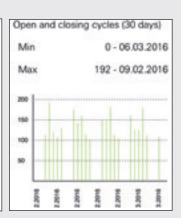
Number of times solenoid valve is opened and closed

Number of automatic flushes

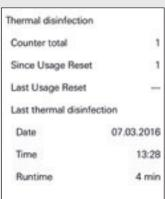
Reset solenoid valve counter for maintenance









Water consumption	
Runtime (total)	133 min
Quantity (total)	758
Flow straightener	5,7 Vmin
Operating hours total	1017 h
Thermal disinfection	
Counter total	1
Since Usage Reset	1











Service	
Model name	
BASIN MIXER	
Software version	
129	
Serial number	
M018149150016	
Date of production	
49 15	





## **THE REMOTE APP**FUNCTIONS AND SETTINGS

## **IMPROVED MAINTENANCE FUNCTIONS**

Finds all products in range and read them out one after the other

Password-protected access

Simple product selection via the app

Individual name assignment for each product

Analysis of average consumption data over the past 30 days

Number of automatic flushes, time of last automatic flush

Consumption per day, consumption during the past 30 days

Activations of thermal disinfection, last thermal disinfection

Total running time of each fitting, activations of solenoid valve

Real time flushing

## **CONVENIENT, USER-FRIENDLY SETTING OPTIONS**

Range setting in 1 - 19 steps (7 - 20 cm)

Automatic flush

Time or user depandable 4 hour increments (4 – 80 hours)

Flush duration: Flexible, in 30-second increments (30 – 600 sec.)

Exact time control

Thermal disinfection in one-minute increments (4 – 23 min.)

Activating time-controlled thermal disinfection with one press of a button

Cleaning stop function with three different time settings (180, 320, 560 sec.)

Total running time of waterflow per activation (6 – 420 sec.)

Run-on time after leaving detection zone is individually adjustable in one-second increments (0 - 19 sec.)

## **IMPROVED INFORMATION ABOUT SERVICE AND MAINTENANCE TASKS**

Read out, save and load of product profile: three profiles per product category

Restore factory or user settings

Hardware and software version

System requirements
Apple\* iPhone 5 / 6 / 6s / 6 Plus / SE / 7 / 7 Plus
iPad 2 / 3 / 4 / Air / Air 2 / iPad mini 2 / 3
Apple operating system:
iOS 8.0 and higher (32 / 64 bit)
Android
4-inch display, OS 4.3.x–5.x

Mobile end devices and the GROHE Infrared Remote App are not included in delivery and must be acquired through an authorised Apple reseller/retailer/iTunes or the Google Play Store.

\*Apple, the Apple logo, iPod, iPod Touch, iPhone and iTunes are trademarks of Apple Inc. and are registered in the USA and other countries. Apple assumes no responsibility for the functioning of this device or its compliance with safety standards and regulatory norms.

## WELCOME TO GROHE SMART

Be SMART and become a partner of the largest loyalty program for bathroom installers! GROHE SMART is specially designed for installers of GROHE products: As a GROHE SMART partner you get more for your money – more "SMARTS" for every GROHE product purchased from the entire range and a wider choice of exciting rewards.

But it's not just individual installers that can become a partner with GROHE SMART. Your entire business can be involved – every employee can collect points, known as SMARTS, for the company.

### WHAT ADVANTAGES DOES GROHE SMART OFFER YOU?

## **COLLECT "SMARTS" AND GET YOUR REWARDS**

Our range contains more than 2,500 products for in front of and behind the wall installations – and you can collect SMARTS for all of these products and exchange them for attractive rewards! Registering the products you have purchased is easy. Simply enter the UPI code or scan the QR code from the GROHE packaging online or via the SMART app available in the Apple and Android stores – and start collecting your valuable bonus points.

## MEMBERSHIP IS FREE AND FLEXIBLE

Your membership of GROHE SMART is completely free of charge and attuned to your particular needs: Receive benefits, rewards and information specifically tailored to your personal requirements. The more you use GROHE SMART, the better we can support you.

## **KEEP UP TO DATE**

Thanks to GROHE SMART you're always well-informed. Be the first to receive product news, get invited to product courses and introductions in your area, take part in free e-learning modules and know all of the special offers available.

## **REGISTER NOW AT GROHESMART.COM**











## Follow us











Just scan the QR code to view the latest brochure as download or PDF on your tablet or smartphone.

Grohe AG Feldmühleplatz 15 D - 40545 Düsseldorf Germany

