Pure Freude an Wasser



WATER. INTELLIGENCE. ENJOYMENT.



TAP TO TABLE

Get organized: the sink and tap combinations that make cooking a breeze

TASTE MAKES THE DIFFERENCE

The latest kitchen trend? Using H₂O to enhance the flavor of the dish

BATHROOM SPECIAL

Everything you need for your dream redesign



Michael Rauterkus CEO Grohe AG

Dear Reader,

Our understanding of bathrooms and kitchens has shifted tremendously over the past ten years. We do not view them as confined, purely functional areas any longer. Kitchens have become places to entertain and are now often integrated into the living room, while our bathrooms have become personal wellness areas that blend with the bedroom. As such, we want them to reflect who we are and to fit with our overall design vision.

As the CEO of Grohe AG I'm proud of how we're helping consumers to bring these new spaces to life - thanks to our ever-growing offering of full bathroom solutions. Building on the success of our first three ceramics lines, started two years ago, we have expanded into a fourth, the Essence line. Its elegant design, reduced to the essential, is the ideal companion for our Essence range of taps - making them a true "Perfect Match" in form and function. And when it comes to colours, our customers enjoy "Freedom of Choice": they can be sure that when they opt for one of our 10 colours and finishes, which range from elegant Warm Sunset to minimalist Hard Graphite, all relevant touchpoints will be available in that colour – from taps and showers down to accessories like towel rails and flush plates.

While bathrooms have grown into private spas, kitchens have become the social center of our homes. We spend more time here preparing meals and putting more thought into what goes onto our plates and in our glasses. Organic and local are key concepts and with our lines of Sincerely, Michael Rauterkus

GROHE Blue Home taps we're helping people enjoy water that is the ultimate local: from the tap but filtered for better taste. Through the connected Ondus app, customers are automatically alerted when filters or CO₂ bottles need to be re-ordered - making GROHE Blue not only the convenient but also the sustainable solution: drinking filtered tap water means less plastic bottles or energy-intensive recycling.

At GROHE we're always thinking about the future, especially how we can shape the future of water. That is why we have been directing our energy towards giving water a digital dimension within the context of the smart home. Customers and industry experts such as insurers have honored our efforts, making our Sense and Sense Guard water security system a huge success from the start. With its newly-added functionality - Sense Guard can now also track a home's consumption of water - I feel even more confident in saying that thanks to GROHE, we are transforming the experience of water itself. We at GROHE are creating intelligent water solutions that transform lives for the better for all our enjoyment.

So, as you browse these pages, I invite you to share our "Pure Freude an Wasser" with us. If you feel inspired, why not visit one of our showrooms and retail partners to experience some of our solutions first-hand?

GROHE AG Feldmühleplatz 15 D-40545 Düsseldorf, Germany grohe.com

GROHE TEAM Michael Rauterkus, Gerhard Sturm, Michael Seum, Thorsten Sperlich, Dr. Sascha Dornbusch

> CREATIVE DIRECTION Marela Purgic

CENTRAL COORDINATION
Susanne Krings

EDITORIAL CONCEPT & REALIZATION Hans Bussert

> EDITOR Josie Thaddeus-Johns

> > PROOFREADER Joe Roberts

CONTRIBUTORS
Lisa Cohen
Sami Emory
Jen Endom
Michael Fitzpatrick
Attila Hartwig
Nathan Ma
Mike Parker
Magnus Pettersson
Giulia Pines
Luisa Rollenhagen
Delphine Saint-Jean
Nancy Smallwood

MEDIA SUPPORT Laudert, Home of Media Von-Braun-Straße 8, 48691 Vreden laudert.com

PRINTING Kunst- und Werbedruck, Bad Oeynhausen kunst-undwerbedruck.de

© 06/2019 – Copyright by GROHE

No responsibility will be accepted for unsolicited manuscripts and photos received. Despite careful selection of sources, no responsibility can be taken for accuracy.

No part of this magazine may be used or reproduced in any manner whatsoever without written permission.

All rights reserved.





BATHROOM COLLECTIONS 06

Freedom of Choice 10 | GROHE Essence 16 | GROHE Atrio 18 GROHE Plus 20 | GROHE Lineare 22 | Perfect Match 26 Heritage Counts 28 | Ceramics 30 | Cube Ceramic 32 Essence Ceramic 34 | Sensia Arena 36 | Flush Plates 38 Scrub Up Well 42 | Euphoria SmartControl 46 Rainshower Head Showers 48 | Rapido SmartBox 50

KITCHEN STORIES 52

Kitchen Sinks 58 | Freedom of Choice: Kitchen Colours 62 Taste Makes The Difference 66 | GROHE Blue Home 72 GROHE Blue Pure 75 | GROHE Red 78 | Lab Test 82

WATER UNDER CONTROL 88

GROHE Sense 92 | GROHE Sense Guard 93
Water Management From The Pocket 94 | Sense App 95





HOW TO DESIGN A BATHROOM THAT GOES TOGETHER PERFECTLY? IT'S ALL IN THE DETAILS

TEXT: NATHAN MA

Once a space for utility, the modern bathroom is quickly broadening its purpose as architects and interior designers create spaces for relaxation. Now that we're spending more time in the bathroom, designers have begun to stress the importance of a complete interior concept for this room. And setting the tone for a bathroom's design has never been easier. Whether svelte and sophisticated or cozy and rustic, finding the right touchpoints, ceramics, and other add-ons for a cohesive style is made easy with GROHE's comprehensive product lines. They're designed to create seamless, unified looks, without any hassle. After all, less time spent on finding the right bathroom solutions means more time spent enjoying the room you've created. Colour plays a particularly important role in tying together a bathroom. While towels, soap, and window dressings can add a pop of extra colour, GROHE's Freedom of Choice gives you a similar breadth of options when it comes to touchpoints for your sinks, showers, and bathtubs. The Essence line, for example, offers a vast array of colours and finishes - where you can find

full bathroom sets, from shower head to flush plate in matching Hard Graphite, matte Brushed Nickel, or a number of other shades. This makes it easy to enjoy picking a bathroom – it can even be a chance to express yourself. With Freedom of Choice, you can pick exactly the finish that's right for you.

However, choosing a bathroom concept doesn't just apply to colours: you also want to look at the shapes and styles in the room. With GROHE's Perfect Match, you can ensure that everything fits together beautifully and there's a harmony between form and function. Each tap is designed together with its own line of ceramics, both in terms of aesthetic and use. Not only does everything look good together, but also careful engineering ensures that wash basins and taps work perfectly with one another, ensuring ideal functionality for a splash-free sink. Versatile and refined, GROHE's products make it easier than ever to select a set of matching appliances that are tailored to your lifestyle.






GROHE's ever-expanding Colours Collection is the ideal toolbox for interior designers and homeowners

TEXT: NATHAN MA

From the rustic warmth of well-weathered wood paneling to the crisp appeal of gleaming highquality taps, there's a broad palette of moods, materials, and finishes to consider when it that won't fade. From the taps to the toilet comes to designing your dream bathroom. Interior design has moved beyond monochrome to a richer, more expansive understanding of how a bathroom can be styled from the floor to the ceiling. But what are the rules for finding the right fixtures for a cohesive concept? "To be honest, there are none!" says Michael Seum, GROHE's Vice President of Design. "I think we're in a day and age when designers are much more free to do what they want." This spirit is at the heart of the GROHE Colours Collection, which offers ultimate freedom of

choice. The scratch-resistant PVD coating comes in ten colours that cover both sophisticated mattes and glossy finishes that have a shine roll holders and flush plate, there's a perfect set for every bathroom - all you need to do is pick the right one to match your personal style. The luxurious brassy tones of the Warm Sunset finishes, for example, pair seamlessly with dark marble or concrete surfaces; on the other hand, the SuperSteel line offsets the warmth of midtone woods with a versatile high-end matte that could blend smoothly with high shine appliances and accessories. Best of all - whichever colour you choose, each surface will totally match up without any hassle at all.



and commercial design, Bree Leech knows a thing or two about interiors particularly focused on the transformative potential of colours, for example working closely with paint companies to forecast

Bree Leech, interior designer

arohe.co.uk

The expanding collection was designed with a global scope and timeless appeal informed by years of industry insider knowledge. Seum says, "One thing we're seeing from our visits to the design fairs is that, year after year, warm colours come into the home." Interior designer and stylist Bree Leech agrees: "The rise of warmer neutrals, such as beige and biscuit, have influenced this as well as the ever-popular millennial pink."

But how to make the most of these new shades to make your bathroom even more "you"? Well, Leech has a few ideas: "My tip for incorporating a warmer colour palette is to implement a colour scheme that works with different tones. For example, pink can be paired with tonal variations from blush to burgundy." What's more, this approach makes sense even if you don't want the colour to make a huge statement, she stresses: "For a more conservative approach, look at creams with biscuit and beige – I find these







THE KEY TO ANY COLOUR SCHEME: CONSISTENCY

NICKEL



AVAILABLE
IN
POLISHED
& BRUSHED
FINISHES

natural hues work well when there is contrast of texture or imperfect handmade looks to add interest; you can add changeable accents through linen with deeper spicy hues."

The GROHE Colours Collection comes equipped for a consistent bathroom colour scheme, removing all the guesswork. While surfaces and flooring anchor the room's design, appliances and fixtures add the nuance that defines a space. Seum says: "I think the way colour, finish, and material impacts the bathroom is that the tap becomes the jewelry – the accessory for the interior designer. It's another way to add a level of detail and quality to interior design features." With an ever-expanding collection from GROHE, it's now easy to find the perfect fit for every interior concept.









WATER. INTELLIGENCE. ENJOYMENT. BATHROOM COLLECTIONS 14 | 15

GROHE **ESSENCE**

ONE **PRODUCT** LINE. ONE **FASCINATING DESIGN**

A luxurious variety of premium products that fascinates with a modern design. That is the philosophy behind GROHE Essence

It's easy to feel inspired by the two high quality finishes of Essence: the classic elegance of polished surfaces and the sleek purity of brushed surfaces. Essence offers you a rich choice for your projects, promising you everything you need to create the most captivating design compositions: more timeless finishes, more inspiring colours, and more luxurious materials. Simply select the combination that fits the bathroom you are creating. The updated Essence line now comes in 10 colours, giving you more options than ever to express your ideas.





GROHE PLUS

ACCURACY THAT GOES BEYOND DESIGN


TEXT: DELPHINE SAINT-JEAN

The first thing you'll notice about the new Plus is the shape. Not just round or square, these taps take the best of both geometric and flowing forms and bring them together to create total accuracy in any setting. This was a conscious choice by the GROHE design team, who took their inspiration from architecture. "One of the most structurally strong elements in architecture is the D arch," explains Michael Seum, the VP for Design at GROHE. "When the Romans constructed their waterways, they used a lot of these." Now, as GROHE brings water delivery into the 21st century, it's only natural that they'd take inspiration from these same geometric shapes that were so influential in the Classical period, representing strength and lightness.

This design makes the Plus entirely different, and yet still super versatile: "What I like about it is how it differentiates itself from sphere or cube; it's got its own feminine aura to it, it's got some elegance," says Seum. So whether your bathroom style tends more towards curves or corners, the Plus can work for you.

What's more, this elegant design also comes with future-ready technology courtesy of the LED temperature display on top of the tap, which delivers accuracy from moment to moment. For at-a-glance control, the temperature is also colour-coded – blue for cold and red for hot – tracing a beautiful gradient. And once you turn the tap off the number disappears, returning to its immaculate, minimalist design. Even

better, the main tap has two different types of spray, shifting to a water-saving spray function with just a wave of the hand. The Plus also comes with the flexibility of a pull-out spray. One of the first in its category to offer this feature, the spout can now reach further – perfect for washing a pet or a child, or just filling containers outside of the basin. "This is really unlocking some of the features of the current kitchen into the bathroom," Seum explains. "And it's still, by the way, highly design-oriented." This super sleek tap also comes with a swivel spout, for even more versatility in your bathroom. By uniting design and function, the Plus really has something to add to every bathroom.




Michael Seum is responsible for insight-driven designs that capture the spirit and imagination of architects and home-owners throughout the world. "We as designers have to engage our customers, we have to draw them into a discourse," he says. With many award-winning designs to his name, Seum is particularly focused on progressing new categories such as GROHE's new range of Plus taps: "Innovation and a cutting-edge look — that is a perfect combination."


As GROHE's Vice President for Design

Michael Seum, GROHE VP Design



WATER. INTELLIGENCE. ENJOYMENT. BATHROOM COLLECTIONS 20 | 21





INSPIRED BY ARCHITECTURE

ENJOY ULTIMATE FLEXIBILITY IN YOUR DESIGN CHOICES

Every Lineare design is a pure composition of both round and square forms using only slim and sleek proportions. To give you maximum comfort, we have softened simple geometric shapes and used only slender lines. Its unique character makes Lineare the perfect fit for both classic and modern bathroom aesthetics, giving you complete freedom in your choice of design.





GROHE **LINEARE**

SENSUAL MINIMALISM

grohe.co.ukmtelligence. Enjoyment. Bathroom Collections 22 | 23



DESIGNING YOUR DREAM BATHROOM | PART 2

PERFECT MATCH

GROHE ensures that your bathroom looks – and functions - just right

and colour schemes now available in showrooms Ralf Graubener, who's responsible for the ceramics category management at GROHE, of thousands of options! That's why we wanted it through for you."

complexity out of designing your bathroom. range of tap options and then go with complement each other - and your personal taste. No matter which GROHE collection you

You have an idea of what your perfect bathroom choose, you can't go wrong. Between the looks like. But how to make that vision a modern practicality of the Bau line, the fun reality is often far more complicated than flexibility of the Euro range, the urban style you might wish. With all the styles, materials, statement of the Cube range, and the organic elegance of the Essence collection, you'll and online, there's a lot to choose from. As end up with a bathroom that looks carefully

explains: "The choice of what really should It's not just about aesthetics, though. By make it into your personal bathroom will using Perfect Match you're guaranteed a be extremely hard because there are hundreds combination that is expertly engineered. "GROHE Perfect Match collections are not to give some orientation to our customers. only tested for cohesion in price range and Aguideline, where we can say: 'We've thought visual harmony but also for their functional compatibility," explains Graubener. In GROHE's laboratory, a team of engineers test their GROHE's Perfect Match concept takes the designs carefully to ensure that splashes are minimized, creating the absolute best in All you need to do is choose from GROHE's bathroom engineering. "And that's what the seal of 'Perfect Match' promises," Graubener recommendations of the best ceramics for you. says. "With every Perfect Match combination, The result is effortlessly tasteful bathroom we give the assurance to our customer that fittings, from tap to basin. Best of all, they their bathroom ceramics and tap sets will work well and efficiently together."



WATER. INTELLIGENCE. ENJOYMENT. BATHROOM COLLECTIONS 26 | 27 arohe.co.uk GROHE's ceramics collection is drawing on a rich history

HERITAGE COUNTS

TEXT: LUISA ROLLENHAGEN

A perfect bathroom is greater than the sum of its parts. It requires elements that play off of each other yet manage to coexist harmoniously in order to create a space that's elegant, relaxing, and intuitive. As a part of LIXIL Group, just like GROHE, INAX from Japan has a rich history of expertise in bathroom design and detailed craftsmanship in the field of high-quality ceramics. This knowledge has been handed down from one expert manufacturer to the next, with the aim of providing customers with a one-stop solution for beautiful bathrooms – a legacy that GROHE will build upon as it expands its range. "GROHE has a tradition of producing timeless, premium products, and the expanding ceramic lines are inspired by another name that has set the standards for quality in this area: INAX," says Masataka Mizutani, Chief Technology Officer at LIXIL Group.

A NEW GENERATION OF INNOVATION

INAX's history of ceramics production is steeped in tradition, with a long-reaching dedication to craftsmanship and an embodiment of living culture. INAX was founded in Japan in 1924 and started off as a ceramic tile and sanitary ware manufacturer. The year before, INAX's attention to detail and its dedication to high quality led to a joint project with legendary American architect Frank Lloyd Wright: the design of Tokyo's famous Imperial Hotel, which prominently featured INAX's tiles. Since then, the company has become a global leader in the manufacturing of tiles and sanitary fixtures. And it's this blend of traditional Japanese style and innovative expertise that make INAX a pioneer in luxury lavatory products. As part of the LIXIL family, INAX and GROHE draw on this history to create an immersive experience that incorporates all aspects of a beautiful, functional bathroom: toilets, washbasins, taps, and bathtubs. The result: refined ceramics collections worthy of INAX's Japanese manufacturing heritage.





timeless in its elegance and gives the whole bathroom space to breathe.







grohe.co.uk Athronom collections 30 | 31





new

BEAUTY IN ITS PUREST FORM

GROHE ESSENCE

Clarity. Subtlety. A certain lightness of touch. These are the qualities that inform Essence, a design line created from gently organic forms. Perfect for those for whom the bathroom is a place of relaxation and contemplation, the collection's slender profiles and natural lines are ideal for creating a calming scheme that is timeless in its elegance and gives the whole bathroom space to breathe. Pared back to the essentials, Essence provides effortless, appealing design with innovative features you'll enjoy day after day.







FORGET EVERYTHING YOU KNOW ABOUT TOILETS

Starting today, the GROHE Sensia Arena does everything better. It cleans you with warm water. It eliminates unpleasant odors. It has special hygienic coatings and powerful flushing that keeps the toilet clean. It can be controlled easily and conveniently via your smartphone or remote control. And its elegant design blends seamlessly into any bathroom. Step into the new age of toilets with the GROHE Sensia Arena – and enjoy that first-class clean feeling every day.



GROHE IS THE ONLY COMPANY IN THE INDUSTRY THAT CAN OFFER A TRUE FREEDOM OF CHOICE WITH A 100 % PERFECT MATCH IN COLOUR, DESIGN, AND SIZE WATER. INTELLIGENCE. ENJOYMENT. BATHROOM COLLECTIONS 40 | 41

GROHE COLOURS COLLECTION OFFERS A FASCINATING VARIETY TO CHOOSE FROM

For exclusive bathrooms these small actuation plates are available in exceptional colours. They are perfectly suited to meet individual wishes, leaving nothing to be desired and creating the possibility of an elegant new design solution to your bathroom. Perfection – made in Germany.

Polished surfaces











Nickel

Brushed surfaces

Cool Sunrise



Brushed Cool Sunrise



Brushed Warm Sunset



Brushed Hard Graphite



Brushed Nickel





Wouldn't it be nice if you could incorporate that worries and stresses are rinsed away alongside spa day feeling of fresh skin and calm mind into any grime. After all, a shower isn't just place your daily life? Well, who says you can't? Immersing oneself under a torrent of temperature-controlled the mind. Scrub, stretch, meditate, or even sing water, in the comfort of one's own home or a nice a song – the shower is there for you. hotel, is truly one of life's underappreciated luxuries. Like the spa, the shower is a restorative To give one example, British shower-lovers spend new ideas are born. A hot morning shower turn the handle to cold and experience a rush

Maybe it's because showers are already so pleasant that some of us never pause to consider how much better they could be.

warm, fuzzy embrace is cast aside, lending a confidence that today is the day. Shower at night and, as water rains down, accumulated


to get clean; it's a space for reviving the body and

place - a room for meditation and reflection where an average of eight minutes at a time under the nozzle. That's eight minutes of head-toeases the transition from sleep to wakefulness; toe rejuvenation. Plus, it's a luxury that can be experienced at the twist of a dial. Take a shower stronger than any shot of espresso. Sleep's in the A.M. or the P.M., after the gym, après or before going out at night. Whenever you do it, a shower hits the spot. It's a perfectly indulgent break, and you get to take another one tomorrow.

> Maybe it's because showers are already so pleasant that some of us never pause to consider how much better they could be. Showering can be a transformative experience – a mini trip to the day spa in the comfort of your own home - so why settle for adequate? On a cost-per-use basis, you'd be hard-pressed to find better value than an exceptional shower.

EVERYDAY LUXURY, TO FIT EVERY **TASTE**

Not everyone wants the same things though, which is why GROHE offers the ideal shower system for every taste. Discover the slim, minimalist design of the Rainshower head showers and the convenience of the Rainshower SmartActive hand showers. With its three spray-modes and quick installation, the Rainshower SmartActive is the first hand shower designed to make you smile. GROHE's SmartControl technology makes it simple to customize every aspect of your shower experience. You can easily switch between different spray patterns and the hand shower, or use multiple spray patterns at the same time. Pair a powerful stream of water with a soft, refreshing spray, or turn a cool rain shower into a summer downpour and adjust the hand shower to any height you want. GROHE's TurboStat technology offers unparalleled control, immediately delivering water at the desired temperature and keeping it there for the whole shower. A wealth of experience has gone into perfecting GROHE's shower systems, so that as soon as you step into the shower you can simply relax. This way we know that, no matter which GROHE shower system you choose, you'll always step out of the shower feeling better than when you went in.



GROHE EUPHORIA SMARTCONTROL SHOWER SYSTEM


Whether you're looking for stylish design, functionality, or perhaps just ultimate control: The GROHE Euphoria SmartControl 310 shower system has it all. Its beautiful, wide Rainshower 310 SmartActive head shower in sparkling chrome combines a powerful jet spray with a soft, refreshing spray. The hand shower can be individually positioned to any height, thanks to the fully adjustable shower holder: ideal for taking a shower without getting your hair wet. Perfect control comes from the Grohtherm SmartControl with its intuitive "push, turn, shower" operation. This makes it simple to switch between two different spray patterns and the hand shower - or choose two at once, if you prefer. With GROHE TurboStat thermostat technology you can set your desired temperature and then enjoy perfect comfort, knowing it will always remain constant. Every GROHE SmartControl comes equipped with CoolTouch technology. This means that scalding on hot surfaces is impossible – just one more of the many benefits that you can enjoy with the Euphoria SmartControl shower system.

0000

SHOWER PLEASURE TO THE POWER OF THREE

START/STOP & VOLUME

The Innovative GROHE SmartControl technology lets you choose your preferred spray pattern – or a combination of spray functions – as well as adjust the water flow to just the right amount. Nothing could be simpler.



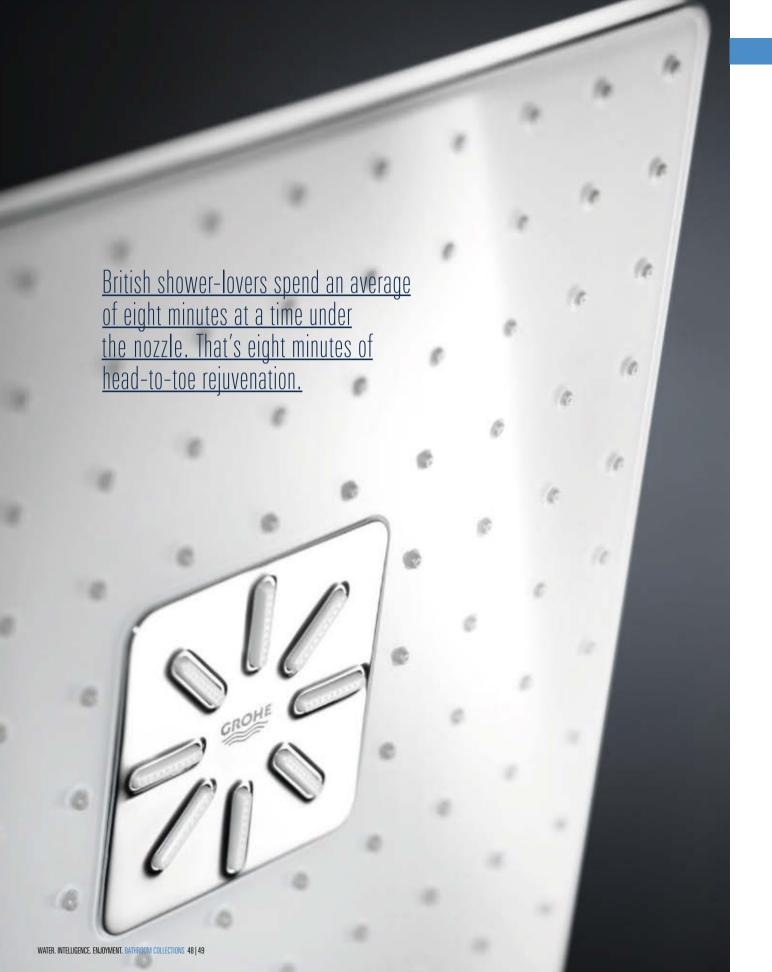
Simply turn up the water flow to get just the right amount. From a delicate spray to a refreshing shower – for seamless flexibility.

Put power at your fingertips. Start with a vigorous spray to rinse away shampoo. Increase the volume for a concentrated jet spray to massage away the stress of the day.

All the control you need for ultimate relaxation – choose a soft and refreshing rain shower or turn the volume all the way up for a summer downpour.



WATER. INTELLIGENCE. ENJOYMENT. BATHROOM COLLECTIONS 46 | 47





THE PROMISE OF REMARKABLE WATER ENJOYMENT WITH TWO SPRAYS

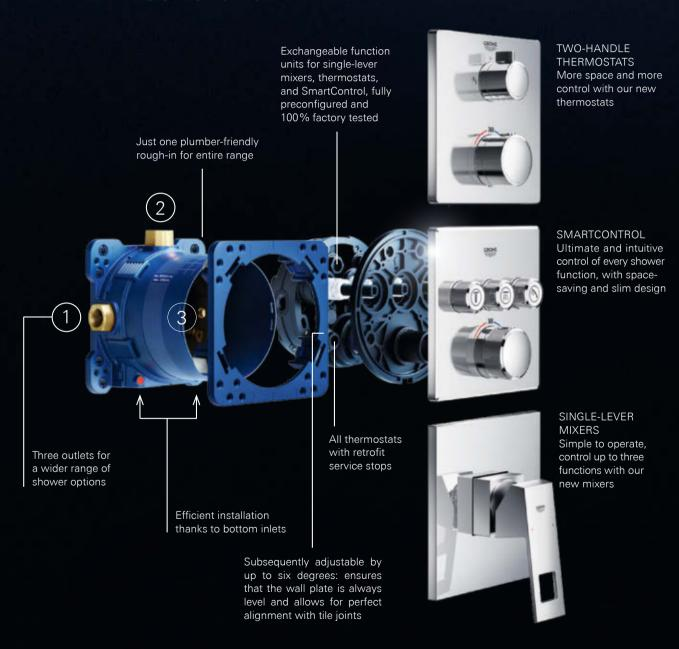
There are few things more refreshing than a shower. And now you can double the pleasure with the Rainshower 310 SmartActive shower head and its two revitalizing spray modes – soft rain spray and powerful Activerain-spray. Paired with the Grohtherm SmartControl, you can switch between two separately selectable spray types – or even combine them – with the touch of a button. Not only is it versatile, the Rainshower 310 SmartActive shower head is also slim and minimalist in design, with a round and a square version with matching shower arms. What's more, it's available in both chrome and moon white acrylic glass finish, making it the perfect shower head for light-toned bathroom schemes.

ONE SMARTBOX SYSTEM ONE SMARTBOX SYSTEM FOR ALL

Space – we'd all like to have more of it, especially in the shower area. With its hidden installation, GROHE Concealed technology offers more room under the shower without compromising on functionality or comfort. A wide selection of suitable trimsets and showers ensures that the style chosen for the bathroom extends seamlessly into the shower area. And from a practical point of view, the slim, streamlined design makes cleaning faster and

more convenient. GROHE SmartControl Concealed promises perfect shower control and is remarkable for its exceedingly flat design and clean, uncluttered look. Plus, our two-handle thermostats too are compact and space-saving, blending precise performance with a sleek, minimalistic appearance. Or take our single-lever mixers: a choice of models offers control of one, two, or three functions and a range of stylish designs.

THE UNIVERSAL SOLUTION FOR THE NEEDS OF TOMORROW



WATER. INTELLIGENCE. ENJOYMENT. BATHROOM COLLECTIONS 50 | 51





Being a good cook isn't always about having the and working as it should. "It's a question of speed, biggest kitchen. Take Cologne restaurant maiBeck, for example, a cosy Michelin-starred bistro in the center of town. Out front at the restaurant, it's a model of contemporary gastronomy: exceptional regional food at affordable prices, without the fuss of traditional fine dining. And yet when you look behind the scenes, it's a small, highly precise, if super busy, environment. To make that happen, it's all about timing and use of space, says Jan Maier, chef and co-owner of maiBeck. "The most important thing of all is to have enough surface to work with," he says. "It gives you space to move. You can just put things down and leave them anywhere, and then work on." In the maiBeck kitchen, Mr. Maier explains, everything is happening at once. Knives are chopping, bread is rising, fish is passing from cutting board to frying pan. Everything needs to be in its proper place

efficiency, and working clean," says Maier. "And to work in a clean way is very important for precise cooking - which is ultimately what brings the desired result."

It's just the same in your kitchen at home, especially if space is short, as it is at maiBeck. GROHE's range of kitchen solutions are designed to maximize counter space and improve the ergonomics in any kitchen. Paired together, GROHE kitchen sinks and taps are the foundation for a clean, dynamic working space. With sleek designs, they are easy to incorporate into kitchens of all sizes, giving you that fresh start you've been craving, stress-free. Now you can finally build yourself a space that both looks beautiful and works for you: one primed for all the tasks and joys of cooking, from whipping up quick weeknight meals to experimenting with exciting new recipes.

TURNING THE PREP STATION INTO THE CENTER OF YOUR KITCHEN

TEXT: SAMI EMORY

Make space for your culinary imagination, with GROHE's range of kitchen solutions – including the new line of steel and composite sinks

Whether it's for scrubbing or draining, a kitchen revolves around its sink. The prep station is where the meal starts, with the preparing of ingredients, and it is where the meal ends, with the washing of the dishes, pots, and pans. With innovative new designs, GROHE's kitchen sinks are built to speed up these time-intensive processes of prep and clean-up. Made from resistant stainless steel or composite, GROHE's sinks are high-quality, streamlined tools. Each sink minimizes effort, with sleek designs to reduce splashing and features like a remotecontrolled waste fitting, which allows you to drain dirty water while keeping your hands clean.

When you pair a GROHE kitchen sink with a GROHE tap, they become more than just a functional space: they become a perfect match in form and function. That way you can be sure that your new prep station is not only a joy to look at, but also offers comfortable proportions and splash reduction.

Meanwhile, below the surface, the GROHE sinks' technical components are minimal and compact, leaving ample room for the new waste systems, as well as the heating and cooling devices for GROHE's Red and Blue watersystems (more on those on pages 72 and following). The ergonomics of cooking are tricky in every kitchen, whether in the restaurant or at home. Even the best prepared chef battles against obstacles that threaten to push back dinner time or spoil a dish. Mr. Maier employs a few tricks and tactics to make sure his is running smoothly. "We prepare our necessary and daily-used things every

time before we start working," he explains. "There are the same places and the same containers and boxes for every ingredient, or tool-like trays with knives as in an operation room in the hospital. Seasoning boxes with

» A well-organized work space allows you to enter the kitchen like you're going on stage. « Jan Maier, chef

salt, sugar, and spice mills are in the same order every time." Mr. Maier's most valuable tool, however, is space. When your kitchen has clean, open working spaces, Mr. Maier says, "a well-organized work space allows you to enter the kitchen like you're going on stage."



partner Tobias Becker, runs a self-styled bistro in the historic center of Cologne Having purposely tried to make their place as unfussy and homely as possible, it was hey received a Michelin star four years ago — by accident: "When we received the star, we initially thought that we'd have to change our strategy But then we just carried on doing things the way we'd

Jan Maier, chef maiheck de

WATER. INTELLIGENCE. ENJOYMENT. KITCHEN STORIES 54 | 55





INTRODUCING **GROHE KITCHEN SINKS**

MADE TO MATCH IN FORM AND FUNCTION

Add up how much time you spend at your to your worktop. With features like the GROHE kitchen sink. Filling pots, preparing vegetables, washing up after a big meal: It's a place you will stop at countless times each day, so why not of quality, design, and features? GROHE sinks have been designed to fit every type of kitchen scheme, with a range of innovative, modern designs perfect for your space. You will find compact models with integrated drainers, large double sinks for when you need to spread out, and chic built-in sinks that fit flush

QuickFix system and reversible designs as standard, you can have your new GROHE sink installed in minutes with no fuss or hassle. choose a sink that exceeds your needs in terms We're also confident that you will love the special features on offer, from the noisereducing GROHE Whisper insulation to the automatic waste that means never plunging your hand into dirty water again. With a sink from GROHE you'll notice the difference, making using your sink more enjoyable, every



GROHE STAINLESS STEEL SINKS

Put sleek, strong, stainless steel at the heart of your kitchen with a GROHE kitchen sink. Our above-standard grade stainless steel offers great performance, crisp angles, and generous capacity in a timeless, hardwearing material.





GROHE COMPOSITE SINKS

For those who prefer darker tones: our new sinks in contemporary granite black and granite gray are made from durable composite that is not only scratch-proof but also stain-resistant and easy to clean.

WATER. INTELLIGENCE. ENJOYMENT. KITCHEN STORIES 60 | 61




DESIGN YOUR KITCHEN WITH COLOUR AT ITS HEART

Bring your kitchen to life with the new GROHE Colours Collection. Inspired by worldwide colour trends, GROHE now offers a variety of colour finishes on a selection of kitchen taps, sinks, and accessories, helping you design a space that is tailored to your individual taste and needs. From warmer, organic shades, like Warm Sunset, to more urban, architectural finishes, like Brushed Hard Graphite, GROHE has the finish that is right for you. Choose a colour with total confidence that your tap and sink will work together harmoniously in a Perfect Match. With GROHE Colours you have the freedom of choice to create a kitchen that has as much colour as the rest of your life.







grohe.co.uk grohe.co.uk



The latest kitchen trend? Using H₂O to enhance the flavours of the dish

TEXT: GIULIA PINES

There's a growing sense among foodies, the way a dish tastes and making alcohol shouldn't be the only way to don't just call them "alcohol alternatives." found value in a new type of sommelier, who pairs fine dining menus with good old-fashioned H₂O. Their decisions have great power in the dining room, affecting

chefs, and fine dining aficionados that it crucial for them to choose the right beverage for each part of a meal. "Not indulge alongside a meal. Increasingly all H₂O is created equal," explains Alican other types of beverage pairings are Akdemir, the first water sommelier in making an appearance on the menu – and Turkey, now working for the Istanbulbased catering company Yeme Içme With this increasing emphasis on clean | İşleri. "Drinking waters that have totally drinking, restaurants and chefs have different mineral content for each course highlights their subtle differences and the progression adds enormously to the gastronomic experience."

MYRIAD OF FLAVOUR— DROP BY DROP

Think of highly carbonated water, Anyone who's marveled at the dense for example, which produces a buoyant, zesty feeling in the mouth. It may feel cleaning and refreshing, but it's actually the incorrect pairing for a spicy dish as it Turns out, they're not far off. spreads, rather than dissolves, the molecules sensation of pain.

mountain water can come out tasting smooth, known for its coffee culture: alpine H₂O is simply more pleasing to the tongue than ground water from lower altitudes, which can often come with a chalky residue that affects flavor and the or high sparkling." ability to saturate coffee grounds.

varying qualities of water: The lactobacillus time a waiter approaches your table to ask if bacteria that allows sourdough bread to rise you'd like still or sparkling water with your may react particularly well to one region's meal, you can say, "Either works - as long water and particularly poorly to another.

texture and rich flavor of New York's legendary bagels has probably heard the old adage, "It's just something in the water."

of capsaicin in chili peppers that cause the Here, the presence of GROHE Blue and Red in kitchens has made a world of difference. "Using sustainable, green, energy-, and water-Meanwhile, an espresso brewed with soft saving products is extremely important in my daily life," says water sommelier Akdemir, bright, and even sweet. There's a reason Vienna is who appreciates GROHE Blue in particular for its ability to produce unbottled carbonated drinking water on demand. "I love the look on my friends' faces when I ask if they prefer medium

With better water comes a better overall eating Even the realm of baking makes use of the and drinking experience. So perhaps next as it's GROHE."

WATER. INTELLIGENCE. ENJOYMENT. KITCHEN STORIES 68 | 69 grohe.co.uk

PERFECT TASTE STRAIGHT FROM THE TAP

WITH UNBOTTLED WATER BY GROHE BLUE HOME



GROHE BLUE HOME

STILL, MEDIUM, OR SPARKLING: THE CHOICE IS ALL YOURS

Do you like your chilled drinking water still or sparkling? Somewhere in between? With GROHE Blue the choice is all yours. First the water is filtered to remove impurities. Then it is chilled to create that mountain-fresh taste. And when you turn on the tap a simple push on a button lets you choose whether still, medium sparkling, or sparkling water flows into your glass.

Fresh water tailored to your exact taste, flowing straight from the tap – it's as easy as 1, 2, 3. While the right-hand lever on a GROHE Blue tap mixes hot and cold water as normal, a handle on the left serves the chilled and filtered water and controls how sparkling your drinking water is, from perfectly still to bursting with bubbles.

An LED indicator in the push button changes colour to let you see your chosen carbonation level at a glance – still, medium sparkling, or sparkling – as well as telling you when the filter capacity has fallen below 10% and will soon need to be changed. The water temperature can also be set to your personal taste, individually regulated to between 6°C and 10°C.

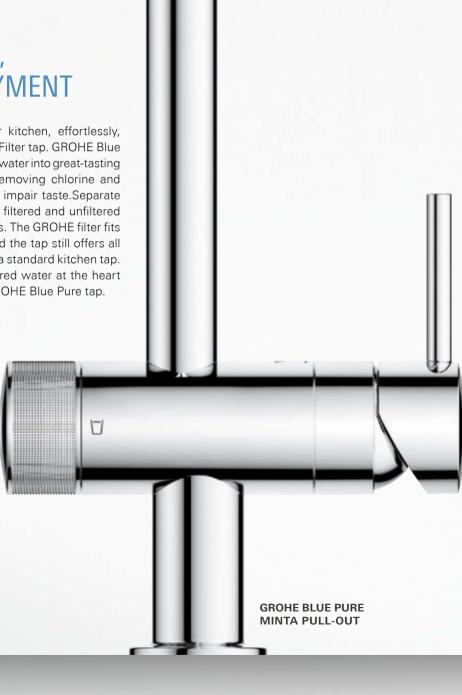




GROHE BLUE PURE FILTER
TAPS

PURE TASTE, PURE ENJOYMENT

Add great taste to your kitchen, effortlessly, with a GROHE Pure Blue Filter tap. GROHE Blue filter technology turns tap water into great-tasting filtered drinking water, removing chlorine and other impurities that can impair taste. Separate internal water ways keep filtered and unfiltered water separate at all times. The GROHE filter fits easily under your sink and the tap still offers all the usual functionality of a standard kitchen tap. Put pure, refreshing, filtered water at the heart of your kitchen with a GROHE Blue Pure tap.



WATER. INTELLIGENCE. ENJOYMENT. KITCHEN STORIES 74 | 75

ALWAYS IN CONTROL WITH WI-FI CONNECTION AND THE **GROHE ONDUS APP**

The GROHE Ondus app allows you to integrate the GROHE Blue professional and GROHE Blue Home into your Wi-Fi network, so that you can activate further advantages of the system. The app offers monitor functions for the remaining filters or CO₂ capacity, as well as allowing you to directly reorder when they run out. Also the software setting of the cooler can be easily adjusted via the app. In case of malfunctions, you will also be informed directly by push message and will receive instructions for troubleshooting.

INTEGRATION OF THE COOLER TO THE LOCAL WI-FI 🗸 SET-UP OF SOFTWARE PARAMETERS 🗸 AUTOMATIC REORDERING OF CONSUMABLES 🗸 ALERTS WHEN CAPACITIES ARE LOW 🗸 GET INFORMED IN CASE OF MALFUNCTIONS 🗸









System requirements iPhone with iOS 9.0 or higher / smart phone with Android 4.3 or higher / WPA2 encrypted and password protected network, MAC address filters are not supported

GROHE RED

STRAIGHT FROM THE TAP KETTLE HOT WATER ON DEMAND

Think about the number of times a day that you need kettle hot water – and how much time you spend waiting for the kettle to boil. And now imagine you could save time, energy, and space in the kitchen – all in one go. That's what GROHE Red can do for you: a beautiful and reliable system that delivers kettle hot water straight from the tap – safely and instantly. Once you discover all the advantages of this remarkable helpmate in the kitchen, you'll never look back.

GROHE RED DUO C-SPOUT WITH L-SIZE BOILER

FAR TOO GOOD-LOOKING TO BE HIDDEN AWAY

Sleek and streamlined, the GROHE Red boiler looks too good to live in the cupboard. But its minimalistic design belies its functionality. The durable heart of titanium makes it extremely resistant to corrosion and limescale build-up — maintaining perfect performance over a long lifetime. And unlike most boilers that are commonly made of stainless steel or copper, GROHE Red boilers are made of highly durable titanium. Available in two sizes, GROHE Red can deliver 3 liters or 5.5 liters in an instant.



Grohe co. uktrichen Stories 78 | 79



LAB TEST

TEXT: MICHAEL FITZPATRICK

The brains behind Warsaw's culinary Wunderkammer, Food Lab Studio, Grzegorz Łapanowski puts GROHE Blue and Red into the equation

about the Polish capital's recent renaissance wood, airy kitchen, and desks-cum-dining-tables, crunch." absorbing inspirationas you go.

Inhabiting the bones of an old Varsovian warehouse in what was once was its grittiest industrial zone, Polish celebrity chef Grzegorz Łapanowski carved out this academy, an example of Warsaw brushing

To arrive at Warsaw's Food Lab Studio is to step on the seasonal use of high-quality products, into a sunlit cabinet of curiosities quivering with often from local producers. Ingredients which possibilities. A poster child for all that's great are then enhanced with the help of GROHE Blue: "We cut our vegetables into ultra-thin flakes the Lab's multifunctional, loft-like space and then we use ice-cold water from GROHE Blue invites you to wander among the bleached to store them, which gives them a unique

Łapanowski believes that good education and good nourishment go hand in hand. To that end he founded, and is now the president of, the Szkoła na Widelcu (School on a Fork) foundation, which works to improve the quality of children's off its previous reputation as a grim communist nutrition in schools and kindergartens across monolith. Here he works his alchemy on Poland's Poland. With an eye for freshness and quality, nascent culinary ambitions, presiding over the it was only a matter of time until he should rise of standards in the country's kitchens like a want to introduce the finest water to his fold. philosopher prince. He is guided, he says, by the Now the Lab is in possession of GROHE Red principles of slow food, which mostly focus and Blue taps, he feels the equation is complete.









SMOKED TROUT

WITH CUCUMBER & KOHLRABI PAPPARDELLE

Serves 2

2 fillets smoked trout

2 tbsp mayonnaise

1 cucumber

1 pickled cucumber

2 stems kohlrabi

GROHE Blue sparkling water

Dill

2 radishes

Salt, freshly ground pepper, to taste

Remove bones and skin from the fillets and chop them into small pieces. Finely slice the cucumbers, add the fish and combine the mayonnaise, salt, and pepper. Leave aside to let the flavours mix.

Cut the kohlrabi into ribbons using a vegetable cutter or peeler and thinly slice the radishes. Let them rest in GROHE Blue sparkling water for 10 minutes before drying with a tea towel. Put the trout on the plate and place ribbons of kohlrabi on top. Decorate with radish and dill.





Pour a small amount of kettle-hot water from the GROHE Red tap onto the tea in the filter to grow its leaves. Put the enlarged tea leaves in a container with a closure, pour in cold-filtered water and keep in the fridge for 12–15 hours.

Finally, pour the brew through the filter into a clean container. The tea tastes best when it is cold and served with ice cubes, citrus, and honey. The brew itself can be stored in a refrigerator for up to five days.



MAKE MANAGING YOUR WATER SMARTER, SAFER, AND MORE EFFICIENT, WITH GROHE SENSE AND SENSE GUARD

TEXT: NANCY SMALLWOOD

Today we're all trying to reduce our water consumption. As well as doing your bit for the environment, using less water will also save you money in the long run. But before you can reduce your water bill, you need to start with knowing how much you consume. With some help from GROHE's technology, your smart home makes this easier than ever. The Sense Guard smart water controller attaches to the pipes and tracks your household's entire water consumption and notes anything unusual, perhaps even before you do. As soon as it's installed, you'll know exactly what's going on with your home's water supply. It also monitors the flow, pressure, and temperature of water in the pipes. So you get access to up-to-date information on how efficient your home's water is - invaluable when thinking about where you might want to make changes to your habits or plumbing.





water leakage in your home

sensor also lets you remotely track humidity water touches the base, due to flooding or and temperature across individual rooms in leaks, GROHE Sense will send you an alert to your home. So wherever you are, you've got the connected app. With Sense Guard you have everything you need to feel totally reassured. even more protection: installed at the mains pipe, From micro-leaks and drips to an overflowing it shuts off the water supply by itself when it bath or burst pipe, GROHE's system registers detects pipe breaks. Naturally, it can do the same every last drop. That's why GROHE's smart water if Sense detects water on its underside. After management system can also offer peace of all, it's good to know your home is being looked mind when it comes to protecting your home after - even when you're not there.

Meanwhile, the GROHE Sense smart water from potentially devastating leaks. As soon as

As soon as GROHE Sense Guard is installed, you'll know exactly what's going on with your home's water consumption.



GROHE SENSE GUARD

The smart water controller that tracks consumption, detects leaks, and can automatically shut off the water supply

Of course, when you're going on holiday, it's wise to leave a set of keys with a neighbor, and switch your water off at the stop cock or stop valve if you'll be away for a while. But to ensure maximum protection, invest in a GROHE Sense Guard to minimize water damage before a drip becomes a flood. After all, coming home to a flooded property is a nightmare scenario. Repair bills for water damage can easily run into the water under control. thousands, and with insurance companies

reimbursing an average of just 31% of the total cost things can get expensive, fast. But there's an easy fix: with GROHE Sense Guard, you can check your home's water supply - even when you're at work or on holiday. The smart home has changed the game for homeowners in so many ways - now, thanks to GROHE, you can have the peace of mind of always having your

WATER. INTELLIGENCE. ENJOYMENT. WATER UNDER CONTR arohe.co.uk The new GROHE Sense app lets you monitor your home's water consumption and security with the tip of a finger

WATER MANAGEMENT FROM THE POCKET

you've never gotten around to and that peace of mind you need to feel risk-free.

A smart home is a stress-free home. The sound have always come second to running your of your voice or the press of a button is all it home. For any home equipped with GROHE takes to vacuum floors, protect your family, Sense and Sense Guard, the GROHE Sense app or even to heat or cool your house on your is a critical tool - it's your comprehensive water way home from work. In a smart home, daily management assistant that fits in the palm worries and household tasks become a thing of your hand. You could even call it the of the past, making way for a safer, more "digitalization of water" as it offers an innovative efficient way of life. And a happier one too: way to monitor your home's water usage. smart technology leaves you free to spend. Ultimately the app even lets you protect it against your time and energy on the things that water dangers and damages - giving you the

ALWAYS LOOKING OUT FOR YOU

constant digital water profile of your home via the GROHE Sense and Sense Guard water gives you a total overview of your water conperiod and how high was the cost? The answer the consumption and cost of hot water.

The brains of the state-of-the-art GROHE Sense
If the worst really comes to the worst and Sense system, Sense app provides a complete and Guard detects a water leak, you're notified immediately through the Sense app and the water supply is shut off completely. So you management devices. Wherever you are, the app not only know the ins and outs of your water consumption, but also when to take measures sumption. How much water was used in a given to really ensure that your water system is only giving you enjoyment, nothing else. Thanks to to these questions can now easily be found in GROHE's new Sense app, your home's water your smartphone. You even get an estimate of management and security are at your fingertips.



TURN YOUR DREAM BATHROOM AND KITCHEN INTO A REALITY WITH GROHE

In a well-designed home, the bathroom and kitchen are more than just functional areas, they are also spaces of harmony and relaxation. Whether you're renovating your room or starting from scratch, with a step-by-step guide, quality products, and advice from experts, your dream bathroom or kitchen can very soon be your reality

GET INSPIRED

The first step to any interior project is to think about the big picture: how it'll come together to create a design that's harmonious yetuniquely you. Collect design ideas, patterns, and textures, following your favorite designers and brands on social media, or just keep it traditional and cut clippings from catalogues and design magazines. Pull them all together in a mood board or on Pinterest and see what works together visually.

START PLANNING

Now you're ready for the fun stuff. Start making a list of the details – what kind of taps, tiles, cabinets, and shower-bathtub setup you'd like, and so forth. This is also the time to think about what appliances and accessories you want to buy, including the perfect toilet roll holder and bathroom mirror. Once that's done, create a floorplan of your space and sketch out where you'll be placing your bigger items, including bathtubs, larger appliances, and sinks.

TAKING ACTION

Start to put your plan in motion: this means actually going out and finding the pieces you've chosen for your space, starting with the biggest purchases first. Once you've got your toilets, showers, refrigerators, and sinks settled, it's time for the accents. Whether it's an intricate splashback that provides a pop of colour in an otherwise conservative kitchen design, or a stainless-steel modern tap juxtaposed in a bathroom with vintage elements – this is your space, and your opportunity to express yourself.



VISIT US ONLINE AND FOLLOW US ON SOCIAL MEDIA

FACEBOOK GROHE.enjoywater | INSTAGRAM grohe_global TWITTER grohe | YOUTUBE grohe | PINTEREST grohe



















PART OF LIXIL